



18" NEO Subwoofer

Program Power 2000 W Rated impedance 8 Ohm

18"- 450 mm Nominal diameter Sensitivity (2,83V/1m) 96,5 dB

Voice coil diameter 4 in - 100 mm Frequency Range 30-200 Hz

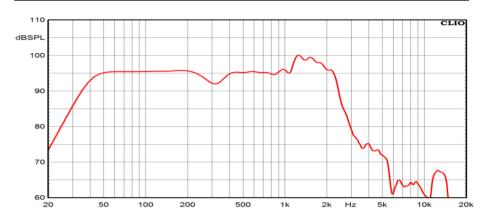
SPECIFICATIONS

Nominal Diameter		18"- 450 mm
Rated Impedance		8 Ohm
Nominal Power Handling ¹		1000 W
Program Power ²		2000 W
Sensitivity ³		96,5 dB
Frequency Range ⁴		30-200 Hz
Minimum Impedance		-
Basket Material		Diecast Aluminum
Magnet Material		Neodymium
Cone Material		Treated Cellulose
Cone Shape		-
Surround		-
Suspension		Nomex Fabric
Voice Coil Diameter		4 in - 100 mm
Voice Coil Winding Material		-
Voice Coil Length		30 mm - 1,18 in
Voice Coil Former Material		-
Connection type		Faston
Ferrofluid		No
Magnetic Gap Height		14 mm -
Max. Peak to Peak Excursion		-
Efficiency Bandwidth Product EBP		94
Recommended Loading		Vented Box
Volume / Tuning frequency		120 Lt (dm³) - 4,238 cuft / 38 Hz
Maximum recommended frequency		-
Version - Part Code	8 Ohm	PNDH18-4S
	4 Ohm	PNDH18-4S-4

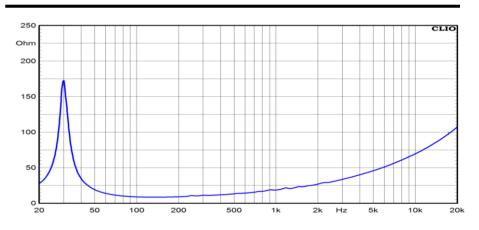
T/S PARAMETERS 8 Ohm

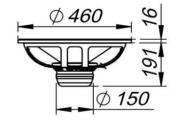
Resonance frequency	Fs	31 Hz
DC Resistance	Re	6,1 Ohm
Mechanical Q Factor	Qms	9,8
Electrical Q Factor	Qes	0,33
Total Q Factor	Qts	0,32
Bl Factor	BI	27,7 Tm
Effective Moving Mass	Mms	212 g
Equivalent Cas air loaded	Vas	239 lt (dm³) - 8,44 cuft
Suspension Compliance	Cms	-
Effective Piston Diameter	D	385 mm - 15,16 in
Effective piston area	Sd	1164 cm ² - 180,42 sq in
Max. Linear Excursion ⁵	Xmax	11,5 mm - 0,45 in
Voice Coil Inductance @ 1kHz	Le	1,9 mH
Half-space Efficency	უ0	2,1 %

FREQUENCY RESPONSE CURVE 6



FREE AIR IMPEDANCE CURVE 7





MOUNTING AND SHIPPING INFORMATION

Overall Diameter	388 mm - 15,28 in
Baffle Cutout Diameter	354 mm - 13,94 in
Flange and Gasket Thickness	13 mm - 0,51 in
Total Depth	208 mm - 8,19 in
Bolt Circle Diameter	370 mm - 14,57 in
Bolt Holes Quantity and Diameter	8 / 7 mm - 0,28 in
Net Weight	8 Kg - 17,62 lb
Shipping Units	1 Pc

NOTES

- ¹ Nominal power is determined according to AES2-1984 (r2003) standard.
- ² Program Power is defined as 3 dB greater than the Nominal rating.
- Sensitivity represents the averaged value of acoustic output as measured on the forward central axis of cone, at distance 1m, when connected to 2,83V sine wave test signal.
 Frequency range is given as the band of frequencies delineated by the lower and upper limits where the output level drops by 10 dB below the rated sensitivity in half space environment.
- ⁵ Linear Math. Xmax is calculated as (Hvc-Hg)/2 + Hg/4 where Hvc is the coil depth and Hg is the gapdepth.
- ⁶ Frequency response curve is measured in box.
- ⁷ Impedance curve is measured in free air conditions at small signals.